

# **Business Radio Solutions**

European Edition





# A COMPREHENSIVE RANGE OF BUSINESS RADIO SOLUTIONS THAT MEET YOUR NEEDS FLEXIBLY

No matter what your communication needs may be, we have the system for you. We go beyond traditional VHF and UHF two-way radios providing peace of mind and keep you connected anywhere and at anytime. ICOM continues developing innovative solutions in response to diversifying user needs and can now offer a wide range of two-way radio platforms from analogue, digital, wireless LAN, IP to satellite as a true comprehensive wireless communications company.

1



## IP Radio & Hybrid IP Radio

Icom's IP radio system provides instantaneous, wide area communication using an LTE (4G) and 3G network\*. It enables full-duplex communication, which allows telephone style conversations. The Hybrid IP radio can receive both communications from an LTE radio group and IDAS<sup>TM</sup> (or analogue) group.

\* Service availability depends on the country. Network coverage provided by a custom SIM card.



## Satellite PTT |

Satellite PTT (Push-To-Talk) is a two-way radio system that uses the Iridium® satellite network. It can be used as a communication tool in remote, isolated areas where there are no mobile phones or landline network infrastructure. Even if terrestrial network infrastructure is rendered unusable by human or natural disasters, Satellite PTT can provide a stable back-up, independent from other networks.



## WLAN Radio

Wireless LAN radio requires no licence to use and allows you to have several simultaneous full-duplex communications over a WLAN network. It offers secure communications with encryption and different types of calls such as individual, all, area, priority, group, conferences, status calls and short data messaging. You can also connect an IP phone or conventional radio equipment when using it with the RoIP gateway.



## **Digital Radio**

IDAS™ is Icom's digital land mobile radio system using the NXDN™ or dPMR™ common air interface. IDAS™ offers a complete system of handheld radios, mobile radios, repeaters, network interface/trunking controllers, remote communicator, system manager software and various accessories. IDAS™ is a proven total digital solution that system owners or operators can grow into as their time and budgets allow.



## Analogue Radio

Radio technologies and know-how cultivated for over 50 years have been applied to professional analogue radio products. Rugged, waterproof, easy to use, clear and powerful audio in a compact design, Icom's analogue products provide high performance and reliable communication. They are cost effective solutions that you can rely on and help you improve productivity and efficiency.



## **RoIP Gateway**

The VE-PG4, a versatile Radio over IP Gateway provides a seamless solution interconnecting various communication systems irrespective of standards and distance such as satellite PTT radio, IP radio, WLAN radio, IDAS digital radio, analogue radio, IP phone and more. The VE-PG4 works as general IP backbone converting received audio to transmit from other radio.



## Licence-Free Radio

PMR446 licence-free radios can be used to improve your business or to just keep in touch with family and friends. There are no subscription charges or licence applications, PMR446 radios are ready to use right out of the box. Icom introduced the first digital licence-free dPMR446 radio in the industry. Digital offers higher audio clarity and security.

## **Hybrid IP Radios**



## Innovative IP Radios with Licensed Professional Radio Mode

The hybrid IP radio, IP730D and IP740D can receive both communications from an IP radio group and IDAS™ (or analogue) group. This radio provides nationwide coverage over LTE networks and conventional VHF/UHF professional radio mode (IDAS™ digital/analogue mode).



## IP730D/IP740D

## **Hybrid Handheld IP Radio for Local & Nationwide Communications**

- Full-Duplex Communication in LTE Mode 1500 mW of powerful audio\*¹ IP67 waterproofing and dust-tight 24 hours of long lasting battery life\*² Emergency Call, Lone Worker and Man Down functions Digital Voice Recording/Playback Vibration alert function Built-in Bluetooth® capability GPS Data Transmission capability in LTE mode AquaQuake™ function
- \*1 At 10% audio distortion

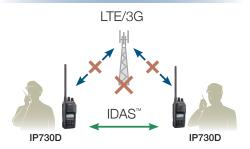
\*2 LTE Mode, TX : RX : standby = 5:5:90. The battery life may be shorter, depending on the distance with the cellular station or the signal strength. (Also see page 9 for IDAS<sup>TM</sup> features)

## **Dual Mode Operation with Main and Sub PTT Buttons**

The IP730D series has two PTT buttons for main PTT and sub PTT. You can use one for LTE communication and the other for an IDAS<sup>TM</sup>/Analogue channel to answer the call.



Communication redundancy, when network congestion occurs or network service is temporarily unavailable



## **Bridge Function**

The Bridge function\* relays received IDAS™ digital audio to the IP radio group, while transferring the IP radio conversations to the IDAS™ group.

\* When using the Bridge function, operating time will be shorter and output power of the radio is reduced to 1 W. The Bridge function may be prohibited in some countries. Please check the legal requirements in your country before using this function.



 $<sup>^{\</sup>star}$  Network coverage provided by a custom SIM card. Service availability depends on the country.

## Instant Wide Area Coverage Over an LTE (4G) and 3G Network

#### **Full-Duplex Communication**

Our IP Radios provide full-duplex conversation, which allow users to talk and receive at the same time. This allows smooth, telephone-like conversations.

#### **Multiple-user Communication**

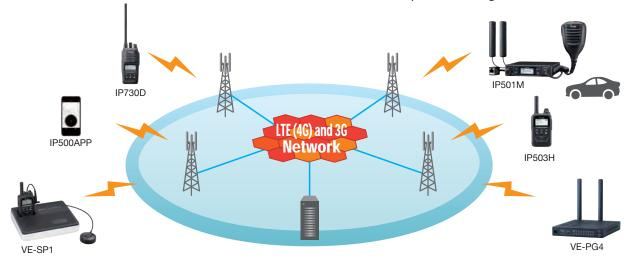
Multiple users in the call groups can initiate calls instantaneously. This removes the need to wait for available channels to communicate.

#### **One-to-many Communication**

Unlike mobile cell phones, IP503H/IP501M/IP730D users can immediately start talking to all the radios in the same talkgroup, with just a push of a (PTT) transmit button.

#### **Priority Interrupt Calling**

Our IP radios support group calls with three or more people. In case of an emergency, you can break into an on-going call to transmit an important message.



# SOM AND THE STATE OF THE STATE

## **IP503H**

## **Compact and Durable IP Handheld**

- 900 mW loud and high quality audio with G.726 vocoder IP67 waterproof and dust-tight
- Emergency Call, Lone Worker and Man Down functions Voice Record/Playback functions
- · Vibration Alert function notifies of incoming calls · Built-in Bluetooth® capability and GPS
- Full-Duplex communication 17 hours battery life (with BP-272) Provisioning/FOTA (Firmware Over-the-Air)



## **IP501M**

## Mobile IP Radio Interoperable with the IP503H

- Built-in Bluetooth® capability and GPS
   Preprogrammed message transmission and reception
  - An Ethernet port for data communication (The optional VE-PG4 is required.)
  - Emergency call and Lone Worker functions Noise Cancelling function (TX only) IP54
- D-SUB 25-PIN connector with the optional OPC-2407 cable for interfacing other devices and various controls Both 12 and 24 volt compatible Provisioning/FOTA (Firmware Over-the-Air)



\* The IP radio is not supplied

## VE-SP1

## **Conference Call Speaker**

- Portable operation with eight LR6 (AA) cells
   Built-in loudspeaker and high sensitivity external microphone
- Charges the radio when using the AC adapter



## IP500APP

# iOS<sup>™</sup>/Android<sup>™</sup> Application to Communicate with IP Radios\*

- Full-Duplex communication
   Short text
   message
   Voice Recording/Playback function
- Address book TX/RX history
- \* IP500APP for iOS™: iOS™ version 12 or later IP500APP for Android™: Android™ version 8.0 or later IP500APP service may not be available and will be ready in the future.

<sup>\*</sup> Network coverage provided by a custom SIM card. Service availability depends on the country

## **Satellite PTT Radios**



## **Real-Time Communications Across the Globe**

SATELLITE PTT (Push-To-Talk) is a two-way radio system that uses the Iridium® satellite network. It can be used as a communication tool in remote, isolated areas and the sea where there are no mobile phones or communications infrastructure. Even if the terrestrial network infrastructure is rendered unusable by human or natural disasters, SATELLITE PTT can provide a stable back-up, independent from other networks.



## **One-to-Many Communications**



Unlike satellite phones, IC-SAT100/M users can immediately start talking to all the radios in the same talkgroup, with just a push of the transmit (PTT) button.

## Total Global Coverage, including the Poles\*1



The Iridium® satellite network covers the entire globe including both poles, and can provide wide area global communications anywhere on the planet.

#### Real-Time, Low-Latency Communication



Using 66 Low Earth Orbit (LEO) Iridium® satellites, the IC-SAT100/M provides low-latency communication, and broader, more reliable network coverage, compared to Geosynchronous Equatorial Orbit (GEO) satellites.

# Conventional Radios and IP Phones Interconnection\*2



With a VE-PG4 RoIP gateway, the IC-SAT100/M can interconnect with an IP phone, IP, LTE, IDAS™ digital (dPMR™ mode 2, NXDN™ conventional and Type-D multisite trunking) and analogue transceivers.

<sup>\*1</sup> Subscription contracts are required for using the IC-SAT100/M. Depending on the country or region, carrying and/or use of the IC-SAT100/M may be prohibited.

<sup>\*2</sup> Optional VE-PG4 RoIP gateway and OPC-2412 connection cable are required for the IC-SAT100. Optional VE-PG4 RoIP gateway and a LAN cable are required for the IC-SAT100M.

## **Satellite PTT Radios**



## IC-SAT100

## **Compact Handheld**

- IP67 waterproofing and dust-tight
- 1500 mW of powerful audio
- 14.5 hours of long lasting battery life\*
- · Emergency key on the top panel
- · Short Data Message
- · Voice Recording function
- · Built-in Bluetooth® capability
- · SMA type antenna connection
- · USB charging
- · AES 256-bit encryption for security
- · Multiple language display
- \* TX : RX : standby = 5 : 5 : 90.



Docking Station for In-Vehicle Use

## IC-SAT100M

## In-Building and In-Vehicle Use

- Install the antenna unit (with RF unit) to the rooftop, and use the radio from a vehicle, indoors, even from the basement
- Easy wiring works between the antenna unit (with RF unit) and main unit using a LAN cable (Cat 5e)\*1
- Power supply requirement: 13.2 V/26.4 V DC
- Antenna unit with RF unit: IP67, Main unit: IP54, Microphone: IP55
   1500 mW audio output
- · Voice Recording function · Short Data Message
- · Built-in Bluetooth® capability
- Integrated GPS receiver AES 256-bit encryption
- Multiple language display (English, Chinese, French, Japanese, and Spanish)
- \*1 User supplied LAN cable is required to replace the supplied 20 m LAN cable. Maximum 100 m.





■ Main unit

## Types of External Antennas for IC-SAT100

By replacing the IC-SAT100 antenna with an external antenna, satellite communication is possible even from a vehicle or building. Select the most suitable antenna according to the installation location and application.



- $^{\star}1$  OPC-2422 coaxial cable (5 m) is required for more than 1.5 m extension
- \*2 OPC-2113 coaxial cable (10 m) is required for AH-38 installation.
- \*3 The distance from the main unit to the antenna is a rough guideline. The height of the building is an estimate assuming that the height of one floor is 3.5 m.
- $^{\star}4$  User supplied LAN cable is required to replace the supplied 20 m LAN cable.

## IC-SAT100M In-building Use

о Сом

You can flexibly install the IC-SAT100M and the antenna unit (with RF unit) with only a LAN cable (Maximum 100 m).\*4



Check the Icom website for more information.





# **IDAS**<sup>™</sup> Digital Radios



# Flexible Digital Migration Solutions with Advanced IP Network Integration

## **Multiple-site Configurations**

IDAS<sup>™</sup> systems provide various digital radio solutions from simple peer to peer operation between two radios, up to multi-site wide area networks. Further coverage is enhanced with IP interconnection.

#### **Digital Clarity**

By adopting the industry standard AMBE+2™ Vocoder and advanced FEC (Forward Error Correction) coding, IDAS™ systems provide improved communication quality, clarity and reliability.

## **Effective System Management**

Simple and efficient management is critical for systems of any size. IDAS<sup>™</sup> provides effective system management with such features as OTAP and administration applications.

#### NXDN™/dPMR™ Protocol Choice

The IDAS™ digital radio system has two protocol choices, NXDN™ or dPMR™. Both protocols are open digital radio standards using 6.25 kHz FDMA narrowband technology. With this flexible choice, the IDAS™ radio system allows for interoperability with other manufacturers equipment to add to/replace existing NXDN™ and/or dPMR™ systems.

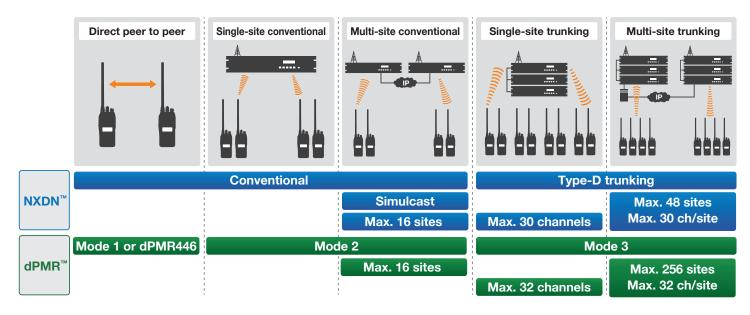
# **System Scalability According to Communication Traffic and Coverage**

Depending on the communication traffic and coverage, an IDAS $^{\text{\tiny M}}$  radio system can be expanded from single site conventional to simulcast conventional or multi-site trunking, to match your communication needs.







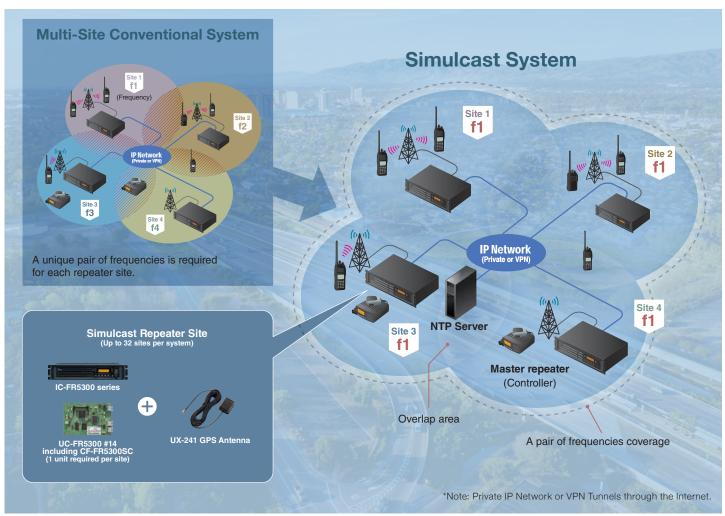


# **IDAS**<sup>™</sup> Simulcast System

## Wide Area Coverage on a Single Pair of Frequencies

The IDAS™ Simulcast (NXDN™ protocol) synchronizes multiple repeater sites\* for seamless wide area repeater coverage using just a pair of frequencies. Each repeater site in the system is simply composed of only a network controller, GPS antenna and repeater. A PPS (Pulse Per Second) signal from the GPS and an NTP server are used to synchronize the downlink signals.

\* The maximum number of sites for an IDAS™ Simulcast system is 32.



## Ideal 6.25 kHz FDMA Technology for Simulcast

6.25 kHz FDMA technology has a lower symbol rate than other technologies, so it has an advantage over regarding voice quality degradation due to latency.

#### **Seamless Coverage**

Simulcast repeaters transmit a signal on the same frequency and at the same time with GPS synchronization. Using the digital signal, the IDAS<sup>TM</sup> simulcast system can greatly reduce signal degradation in overlapping areas.



Repeaters transmit a downlink signal in sync at the same frequency.

### Scalability and Flexibility

Installation and maintenance of a simulcast system could not be easier. You can effortlessly expand the coverage area by just adding repeaters. Those repeaters can be integrated into the network with simple setup (no reprogramming of radio terminals is necessary).

## Abundant IDAS™ Radio Lineup

All NXDN™ compatible IDAS™ radio terminals can be used on the IDAS™ simulcast system. In addition, the radio terminals wait for a call without scanning, so the battery consumption can be reduced.

## **IDAS**<sup>™</sup> Handheld Radios



## IC-F3400D/F4400D Series

## IDAS™ Takes You to a New Level of "Smart"

- 1024 channels (32 channels for IC-F3400D/DP/F4400D/DP) IP68 Colour display
- · Integrated GPS · Bluetooth® capability · microSD card slot · Voice recording · OTAP · OAA
- USB connector Active noise canceller AES/DES encryption
- 10 hours battery life (with BP-303) Motion/Stationary sensor Man down/Lone worker
- · Vibration alert · Channel announcement · 1300 mW loud audio

Conventional

Single/Multi-Site Trunking (Optional)

**dPMR**<sup>T</sup> Mode 1 Mode 3 (Optional)



## IP730D/IP740D

Mode 2

## **Hybrid Handheld IP Radio for Local & Nationwide Communications**

- 128 channels/8 zones Rotary encoder
- DTMF code transmission with optional DTMF microphone, HM-245T\*
- OTAP function
   Up to 500 ID numbers for IDAS™ mode
- Individual, Group and All calls Talk back CTCSS and DTCS for analogue mode
- \* DTMF microphone, HM-245T will be available later. (Also see page 3 for Hybrid features)

NXDN™

Conventional



## IC-F52D/F62D

## 5 W Power Pack, Super Compact Body

- 512 channels IP67 Full dot matrix display for 14 characters with status icons
- Bluetooth® capability
   Voice recording
   OTAP
   OAA
   Active noise canceller
- 13 hours battery life (with BP-290) Motion/Stationary sensor Man down/Lone worker
- · Vibration alert · Channel announcement · 1300 mW loud audio

Conventional

Single/Multi-Site Trunking (Optional)

dPMR™

Mode 1

Mode 2

Mode 3 (Optional)



## IC-F1100D/F2100D Series

## Compact, Waterproof and Superiour Audio Clarity

- 128 channels (16 channels for IC-F1100D/F2100D) IP67 Motion/Stationary sensor
- Man down/Lone worker
   18 hours battery life (with BP-280)
   1500 mW loud audio
   OAA
- · Channel announcement

NXDN™

Conventional

**Single-Site Trunking** 

dPMR™

Mode 1 Mode 2



## IC-F3202DEX/F4202DEX

#### **IECEX/ATEX Intrinsically Safe Digital Radio**

- 16 channels IP67 Digital/Analogue
- Channel announcement
   Man down/Lone worker
- · Optional speaker-microphone
- 21/19.5 hours battery life (with BP-277EX, VHF/UHF)

dPMR™

Conventional Mode 1 Mode 2

Single-Site Trunking

**ATEX Certifications IEC Certifications** Mining: I M2 Ex ib I Mb II 2G Ex ib IIC T4 Gb –20°C≤Ta≤+55°C

Ex ib IIC T4 Gb II 2D Ex ib IIIC T110°C Db Ex ib IIIC T110°C Db -20°C≤Ta≤+55°C

DO NOT use the transceiver with any other equipment not specified in the option list (Pages 20-24). Please ask your dealer to ensure the ATEX and IECEx ratings are acceptable for the intended place of use.



# **IDAS**<sup>™</sup> Mobile Radios



## IC-F5400D/F6400D Series

## **Superb Performance and a Comprehensive Range of Features**

- 1024 channels (99 channels for IC-F5400DS/DPS/F6400DS/DPS) Flexible configurations with detachable front panel\* • IP55 • Colour display\* • Integrated GPS • Bluetooth® capability
- · microSD card slot · Voice recording · OTAP · OAA · USB connector · Active noise canceller
- · AES/DES encryption · Lone worker · Channel announcement
- \* For IC-F5400D/DP/F6400D/DP

Conventional

Single/Multi-Site Trunking (Optional)

Mode 1

Mode 2

Mode 3 (Optional)



## **Versatile, Multi-Function Mobile Series**



- 512 channels Front panel detachable IP54 Large multi-function full dot matrix display
- D-SUB 25-pin ACC connector Lone worker Status and short data message (SDM)
- · Remote monitor/Ambience listening



Conventional

**Single/Multi-Site Trunking** 

Mode 1

Mode 3



## **Digital Standard Mobile Radio**

Mode 2

- 128 channels IP54 4 W powerful front mounted speaker Lone worker
- Status and short data message (SDM) Remote monitor/Ambience listening
- GPS receiver connection with optional ACC cable





Single-Site Trunking

dPMR™

Mode 1 Mode 2

## **Digital Repeater / Controller / System Management**

## IC-FR5300/FR6300



## **Compatible with the Affordable Digital Simulcast System**

• Digital conventional mode and analogue FM with auto selection • 25 W at 100% duty cycle operation (Ambient temperature: 25°C) • Compatible with digital simulcast system with the optional UC-FR5300 #14 network controller and GPS antenna • Multi-site conventional or trunking system configuration • "Two channels in one box" configuration with optional UR-FR5300/UR-FR6300



For dPMR™ protocol mode operation, use the IC-FR5100/FR6100 repeater.

## IC-FC5000E



## **dPMR<sup>™</sup> Mode 3 Trunking Controller**

• Spectrum efficient centralized control channel trunking • Up to 32 channels per site (One control channel, up to 31 traffic channels) • Up to 32 site multi-site trunking with CS-FC5000SCS system control software • Up to 256 site multi-region connection • Call queuing and emergency call with pre-emption • Repeater anomaly detection and alert • A traffic channel can be configured as a secondary control channel • 1U (44 mm) rack mount



Use with the IC-FR5100/FR6100 repeater and UC-FR5000SE Ethernet board.



## RC-FS10

## Virtual Radio/PC Dispatch

- PC remote communicator for dPMR<sup>™</sup> mode 2, NXDN<sup>™</sup> conventional, Type-D multi-site trunking and analogue radio systems (VE-PG4 is required for analogue radio systems.)
- Up to eight different IDAS and analogue radio systems can be programmed Up to 40 programmable buttons. Short data message, status and DTMF can be sent Caller ID, called ID, name and call type information are displayed Optional HM-152 or SM-26 microphone





## RS-MGR1

## **Enhance System Management for NXDN™ Type-D Trunking Systems**

• Provides real-time monitoring, system alerts and log search functions • Repeater properties show condition summary, system information, interface (traffic statistics), repeater condition details and ping status of each repeater • Registration log, communication log, traffic log and search log can be searched and downloaded with extensive filter settings





## RS-MGR2

## **Enhance System Management for dPMR™ Mode 3 Systems**

 Provides real-time monitoring, system alerts and log search functions for a dPMR™ Mode 3 system
 Real-time monitoring includes repeater view, repeater status, repeater condition, active screen and system connection
 Registration log, communication log, traffic log and search log can be searched and downloaded with extensive filter settings

dPMR™



## CS-OTPM1

#### Easily Reconfigure Radios with Over-The-Air Programming

- Remotely reconfigure radios while in the field Radios can be reconfigured in a short period of time by transmitting only the updates Single programming data can be shared with a whole fleet with only one click Up to 10,000 sessions are logged for review and rescheduling
- Manages up to 100,000 radios



For IC-F3400D, IC-F52D and IC-F5400D series.

## **Analogue Radios**



## IC-F1000/F2000 Series

## Slim, Compact Dimensions with IP67 Waterproofing

- 128 channels (16 channels for the non-display model) Motion/Stationary sensor
- Man down/Lone worker 14 hours battery life (with BP-279) 1500 mW loud audio
- Channel announcement 16 code inversion voice scrambler



## IC-F3002/F4002

## Simple, High Performance — 5 W also in UHF, 1500 mW Loud Audio

- 16 channels Lone worker function 5 W output power both in VHF and UHF
- 1500 mW loud audio 31 hours battery life (with BP-299) Built-in 2-Tone, 5-Tone, CTCSS and DTCS BIIS 1200 PTT ID transmission MDC 1200 PTT ID and emergency



## IC-F51 ATEX/F61 ATEX

## **ATEX Intrinsically Safe Radio**

Compact design
 128 channels
 IP67
 Lone worker function
 16.5 hours battery life
 (with BP-227AXD)
 Built-in 2-Tone, 5-Tone, CTCSS and DTCS
 HM-138 Optional speaker-microphone

#### **ATEX Certifications**

Gas: II 2G Ex ib IIA T3 Gb Dust: II 2D Ex tb IIIC T160°C Db IP67 (Tamb=-20°C to +55°C) DO NOT use the transceiver with any other equipment not specified in the option list (Pages 20-24).

Please ask your dealer to ensure the ATEX and IECEx ratings are acceptable for

Please ask your dealer to ensure the ATEX and IECEx ratings are acceptable fo the intended place of use.



## IC-F5022/F6022 IC-F5012/F6012



## **Hardworking Mobile Radios**

- 2 models for display or non-display 128 channels (IC-F5022/F6022) or 8 channels (IC-F5012/F6012) Lone worker function 4 W (typical) front mounted speaker
- External device connection with optional ACC cable



## Full-Duplex communication that works over a wireless IP Network

#### **Wireless Communication System**

By deploying access points across an existing IP network, the WLAN radio system allows you to communicate from anywhere in a facility. The IP100H can access the nearest access point, and roam between access points.

#### Hands-free, Full-duplex Communication

With an optional earphone-microphone or headset\*, the IP100H user can simultaneously talk and receive like a phone. Handsfree operation allows your staff to carry out other tasks at the same time.

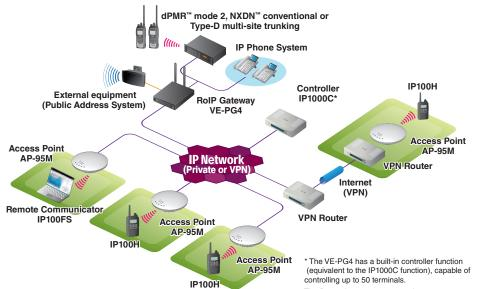
\* For full-duplex operation, please use either HM-153LS, HM-166LS or HS-102 with OPC-2359.

# Individual, Group, All or Area Communication

Staff spread across multiple rooms can communicate seamlessly. The IP communication terminal can receive short data messages with a vibration alert from a PC installed with IP100FS.

# Interconnect between IDAS™ and IP Phone Systems

With the VE-PG4 RoIP gateway, the WLAN radio system can interconnect with an IP phone system, analogue radio and IDAS<sup>™</sup> conventional and Type-D multi-site trunking system.



The figures leave out some equipment, such as a network switch, to simplify the information.



## **IP100H**

## **Compact and Professional Grade IP Communication Terminal**

• Licence-free wireless LAN communication terminal using IEEE 802.11 a/b/g/n standards (2.4 GHz and 5 GHz\*) • WPA-PSK/WPA2-PSK (TKIP/AES) authentication • IPX7 • Vibration alert function announces incoming calls • Text message reception and pre-programmed message transmission • Status messages • Emergency call function • 20 hours battery life (with BP-271) • Provisioning/FOTA (Firmware Over-the-Air)

\* Authorized frequency range and channels may differ depending on the country.



## **AP-95M**

## **Wireless LAN Access Point**

- IEEE 802.11 a/b/g/n/ac compliant\*
- PoE (Power over Ethernet)
   capability
   Optional RS-AP3,

Access point management software

\* Authorized frequency range and channels may differ depending on the country.



## IP100FS

#### **Remote Communicator**

 Obtain location information of each IP100H
 Can be installed on a Windows®-based tablet PC as well as laptop PC



## **IP1000C**

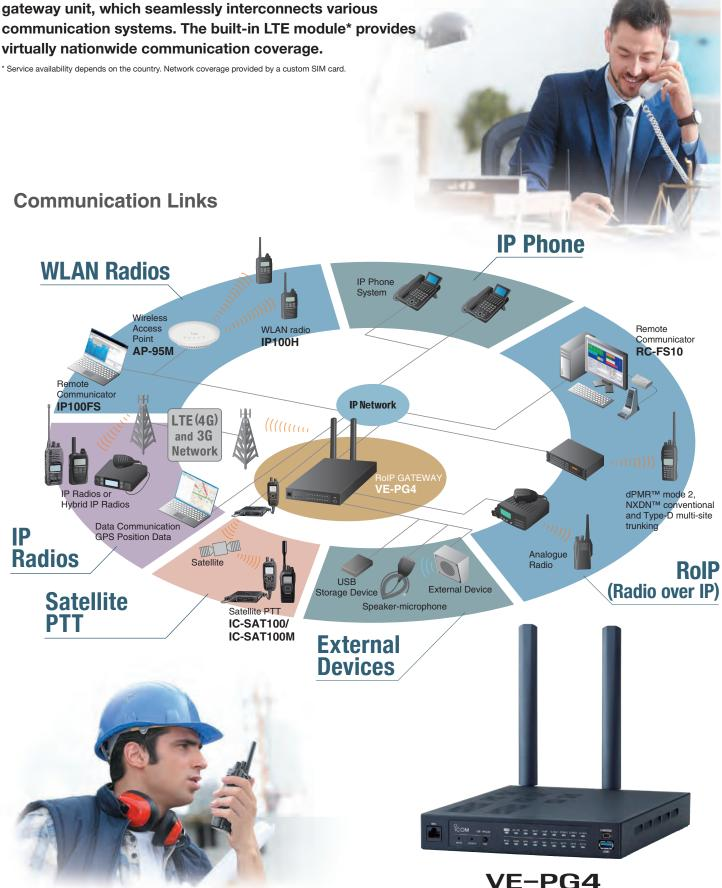
#### Controller


- The IP1000C controls all terminal configurations over the air
- Capable of controlling up to 100 terminals (including IP100FS)

## **RoIP Gateway**

## Radio Gateway - Link IP Radios to Digital/Analogue Radios, Satellite PTT Radio, WLAN Radio, IP Phone and More

The VE-PG4 is a versatile RoIP (Radio over IP network) gateway unit, which seamlessly interconnects various communication systems. The built-in LTE module\* provides virtually nationwide communication coverage.





## **Licence-Free Radios**



## IC-F29SDR Digital/Analogue

## Professional Licence-Free Radio Suitable for Various Industry Sectors

- dPMR 446 (Digital) and PMR 446 (Analogue) in one radio Digital 32 channels, Analogue 16 channels • Display and 4 programmable keys on the front • Status message • CTCSS, DTCS for analogue • IP67 • 1500 mW loud audio • Alert-Ring function for emergency situations
- 26 hours battery life (with BP-280) Channel announcement 11 km coverage\*



## IC-F29DR2 Digital/Analogue

## **Professional Digital Licence-Free Radio**

- dPMR 446 (Digital) and PMR 446 (Analogue) in one radio Digital 32 channels, Analogue 16 channels • CTCSS, DTCS for analogue • IP67 • 26 hours battery life (with BP-280) • Channel announcement • 11 km coverage\*
- \* Wide open space. Communication range will vary, depending on the terrain and conditions.



## IC-F29SR/F29SR2 Analogue

## Slim, Waterproof PMR 446 Licence-Free Radio

- PMR 446 (Analogue) IC-F29SR2: Analogue 16 channels IC-F29SR: Analogue 8 channels • CTCSS, DTCS • Built-in voice scrambler for private conversation • IP67 • 21 hours battery
- life (with BP-279) 1500 mW loud audio Channel announcement 8 km coverage\*
- \* Wide open space. Communication range will vary, depending on the terrain and conditions.

<sup>\*</sup> Wide open space. Communication range will vary, depending on the terrain and conditions.



# Satellite PTT, IP Radio & Hybrid IP Radio Feature Comparsion


	SATELL	ITE PTT
	IC-SAT100	IC-SAT100M
Frequency Range	1616–1626.5 MHz	1616–1626.5 MHz
Talkgroups	15 (Max.)	15 (Max.)
Dimensions (W × H × D; Projections are not included)	57.8 × 135 × 32.8 mm	Antenna unit (with RF unit): 76.8 × 200 × 76.8 mm, Main unit: 125 × 29 × 156.5 mm
Weight (approximate)	360 g	Antenna unit (with RF unit): 500 g, Main unit with microphone: 1.2 kg
IP Rating	IP67	IP67 (Antenna unit (with RF unit)), IP55 (mic), IP54 (main unit)
Operating Time (Hours)	14.5	N/A
Display	Yes	Yes
Keypad	Limited	Limited
AF Output Power (Internal SP)	1500 mW typical	1500 mW typical
Encryption AES	Yes	Yes
Vibration Alert	Yes	N/A
Voice Recorder	Yes	Yes
Bluetooth® Capability	Yes	Yes
GPS Receiver	Yes	Yes
Short Data Message	Yes	Yes
Emergency Call	Yes	Yes
PoE Capability	N/A	Yes
I/O Control Port	USB, 14-PIN ACC	D-SUB, LAN, Ignition sense

		IP RADIOS/HYBRID IP RADIO		WLAN RADIO
	IP730D/IP740D	IP503H	IP501M	IP100H
Network LTE (4G) (EUR/EXP Versions) 3G	B1, B3, B7, B8, B20 B1, B8	B1, B3, B7, B8, B20 B1, B8	B1, B3, B7, B8, B20 B1, B8	WLAN: IEEE 802.11 a/b/g/n 2.4-2.4835 GHz, 5.15-5.35, 5.47-5.85 GHz
Dimensions (W × H × D; Projections are not included)	61.7 × 140.5 × 42.8 mm	59 × 95 × 32 mm	125 × 29 × 156 m	58 × 95 × 26.4 mm
Weight (approximate)	320 g	240 g	840 g	205 g
IP Rating	IP67	IP67	IP54	IPX7
Operating Time (Hours)	24 (LTE mode) 13 (IDAS mode)	17	N/A	20
Display	Yes	Yes	Yes	Yes
Keypad	Limited	Limited	Limited	Limited
AF Output Power (Internal SP)	1500 mW typ. (10% distortion)	900 mW	4 W (Extrenal SP)	400 mW typ.
Provisioning/FOTA	Yes	Yes	Yes	No
Man Down	Yes	Yes	N/A	No
Lone Worker	Yes	Yes	Yes	No
Vibration Alert	No	Yes	N/A	Yes
Voice Recorder	Yes	Yes	Yes	No
Bluetooth® Capability	Yes	Yes	Yes	No
GPS Receiver	Yes	Yes	Yes	No
Short Data Message	Yes (LTE mode)	Yes	Yes	Yes
Emergency Call	Yes	Yes	Yes	Yes
I/O Control Port	N/A	N/A	LAN, Ignition sense, D-SUB (optional)	N/A



# IDAS<sup>™</sup> Handheld & Hybrid IP Radio Feature Comparison

		IC-	F3400D/IC-F440 SERIES	OD	IP730D IP740D	IC-F52D IC-F62D	IC-	F1100D/IC-F210 SERIES	OOD	IC-F3202DEX IC-F4202DEX		
			IC-F3400DS/DPS IC-F4400DS/DPS	IC-F3400D/DP IC-F4400D/DP	IP730D IP740D	IC-F52D IC-F62D	IC-F1100DT IC-F2100DT	IC-F1100DS IC-F2100DS	IC-F1100D IC-F2100D	IC-F3202DEX IC-F4202DEX		
LTE (4G)/3G Ne	etwork		No		LTE (4G): B1, B3, B7, B8, B20 W-CDMA: B1, B8	No		No		No		
			136–174 MHz		136–174 MHz	136–174 MHz		136–174 MHz		136–174 MHz		
Frequency Rar	nge		380–470 MHz		350-470, 400-520 MHz	400–470 MHz		400–470 MHz		400–470 MHz		
Channels		1024*1	1024*1	32	128	512	128	128	16	16		
Digital Channe	el Spacing		6.25/12.5*2 kHz		6.25 kHz	6.25/12.5*2 kHz		6.25 kHz		6.25 kHz		
<b>Dimensions*</b> 3 (W × H × D; Proje	ections are not included)	53.6	6 × 123.5 × 29.3	mm	61.7 × 140.5 × 42.8 mm	56 × 91.5 × 29 mm	52.2 × 111.8 × 34.1 mm	52.2 × 111.8	8 × 29.4 mm	63 × 144 × 50 mm		
Weight*3 (appr	ox.)	340 g (VHF) 335 g (UHF)		320 g	230 g	277 g	266 g	258 g	466 g (VHF) 460 g (UHF)			
RF output pov	ver (High)		5 W		5 W	5 W		5 W		1 W		
IP Rating			IP68		IP67	IP67		IP67		IP67		
Operating Tim	Operating Time*3*4 (Hours)		16.5		24 (LTE mode) 13 (IDAS mode)	13	18		21.5 (VHF) 19 (UHF)			
Display		Yes	Yes	No	Yes	Yes	Yes	Yes	No	No		
Keypad		Full	Limited	No	Limited	Limited	Full	Limited	No	No		
AF Output Po	wer (Internal SP)		1300 mW typ.		1500 mW typ. (10% distortion)	1500 mW typ.		1500 mW typ.		400 mW typ.		
ATEX	:		No		No	No		No		Yes		
	DES (4-key)		Yes		No	No		No		No		
Encryption	DES (64-key)		Optional		No	No		No		No		
	AES		Optional		No	No		No				No
Voice Scramb	ler (Digital)		Yes		Yes	Yes		Yes		Yes		
Voice Scrambl	ler (Analogue)*5		Yes		No	Yes		No		No		
OTAP (Over-th	ne-Air Programming)		Optional		Yes (Over LTE)	Optional		No		No		
CTCSS/DTCS	Encoder/Decoder		Yes		Yes	Yes		Yes		Yes		
2-Tone	Encoder/Decoder		Yes		No	Yes		Yes		Yes		
5-Tone	Encoder/Decoder		Yes		No	Yes		Yes		Yes		
DTMF			Yes		Yes	Yes		Yes		Yes		
BIIS 1200			Yes		No	Yes		Yes*6		Yes*7		
Man Down			Yes		Yes	Yes		Yes		Yes		
Motion Detect	tion Sensor		Yes		Yes	Yes		Yes		No		
Lone Worker			Yes		Yes	Yes		Yes		Yes		
Channel Anno	uncement		Yes		No	Yes		Yes		Yes		
Vibration Aler	t		Yes		Yes	Yes		No		No		
Voice Recorde	er		Yes		Yes	Yes		No		No		
Bluetooth® Ca	pability		Yes		Yes	Yes		No		No		
GPS Receiver			Yes		Yes	No		No		No		
Short Data Me	essage		Yes*8		No	Yes		Yes*8		Yes*8		
Status Messa	ge		Yes*8		No	Yes		Yes*8		Yes*8		
Emergency Ca			Yes		Yes	Yes		Yes		Yes		
Stun/Kill/Revi	ve		Yes		No	Yes		Yes*9		Yes*9		
Remote Monit	tor		Yes		No	Yes		Yes*9		Yes*9		
	Conventional		Yes		Yes	Yes		Yes		Yes		
	Multi-Site Conventional		Yes		Yes	Yes		Yes		Yes		
NXDN™*10	Simulcast		Yes		Yes	Yes		Yes		Yes		
	Type-D Trunking		Optional		No	Optional		Single Site only		Single Site only		
	Mode 1/ Mode 2		Yes		No	Yes		Yes		Yes		
dPMR™*10	Mode 2 Multi-site		Yes		No	Yes		Yes		Yes		
	Mode 3 Trunking		Optional		No	Optional		No		No		



# IDAS<sup>™</sup> Mobile Radio Feature Comparison

			/IC-F6400D	IC-F5062D IC-F6062D	IC-F5122D IC-F6122D
		IC-F5400D/DP IC-F6400D/DP	IC-F5400DS/DPS IC-F6400DS/DPS	IC-F5062D IC-F6062D	IC-F5122D IC-F6122D
		136–17	74 MHz	136–174 MHz	136–174 MHz
Frequency Rang	ge	380–47	70 MHz	400–470 MHz	400–470 MHz
Channels		1024*1	99	512	128
Digital Channe	Spacing	6.25/12	.5*2 kHz	6.25 kHz	6.25 kHz
<b>Dimensions</b> (W × H × D; Project	etions are not included)	174 × 55	× 150 mm	160 × 45 × 150 mm	150 × 40 × 117.5 mm
Weight (approx.			kg	1.3 kg	800 g
RF output pow	er (High)	25 W		25 W	25 W
IP Rating		IP55		IP54*11	N/A
Display		Yes	2-digit numeric	Yes	Yes
Keypad			es 	Yes	Yes
AF Output Pow	i		typ.	4 W typ.	4 W typ.
	DES (4-key)	Ye	es	No	No
Encryption	DES (64-key)	Opti	onal	No	No
	AES	Opti	ional	No	No
Voice Scramble	pice Scrambler (Digital)		es	Yes	Yes
Voice Scramble	r (Analogue)*5	Ye	es	Yes	No
OTAP (Over-the-	Air Programming)	Opti	ional	No	No
CTCSS/DTCS	Encoder/Decoder			Yes	Yes
2-Tone	Encoder/Decoder			Yes	Yes
5-Tone	Encoder/Decoder	Ye	es	Yes	Yes
DTMF		Ye	es	Yes	Yes
BIIS 1200		Ye	es	Yes	Yes
Lone Worker		Ye	es	Yes	Yes
Channel Annou	incement	Ye	es	No	No
Voice Recorder	r	Ye	es	No	No
Bluetooth® Cap	ability	Ye	es	No	No
GPS Receiver		Yes	S*12	No	No
Short Data Mes	ssage	Y	es	Yes	Yes
Status			es	Yes	Yes
Emergency Cal		Y	es	Yes	Yes
Stun/Kill/Reviv			es	Yes	Yes*9
Remote Monito			es	Yes	Yes*9
Front Panel Se		Opti	onal	Optional	No
Multiple Contro		Yes	No	No	No
COMMANDMIC		Yes	No	No	No
I/O Control Por	i		Ignition sense	D-SUB, Ignition sense	Optional*13
	Conventional		es	Yes	Yes
NXDN™*10	Multi-Site Conventional		es 	Yes	Yes
	Simulcast		es	Yes	Yes
	Type-D Trunking		ional	Yes	Single site only
	Mode 1/ Mode 2	Ye	es	Yes	Yes
dPMR™*10	Mode 2 Multi-site		es	Yes	Yes
	Mode 3 Trunking	Opti	onal	Yes	No

<sup>\*1</sup> Upgrade licence (ISL-CHEX) required to enable 4000 channel capacity.

All stated specifications and features are subject to change without notice or obligation.

<sup>\*2</sup> NXDN™ only

<sup>\*3</sup> With standard battery pack \*4 Conventional mode. 5:5:90 duty cycle, power save ON

<sup>\*5</sup> Inversion type voice scrambler is not compatible with UT-109R/UT-110R voice

scrambler.

<sup>\*6</sup> PTT ID and emergency call

<sup>\*7</sup> PTT ID only

<sup>\*8</sup> The non-display model beeps and its LED indicator blinks when receiving a message.

<sup>\*9</sup> RX only

<sup>\*10</sup> Default factory setting (Protocol) differs, depending on the radio model.

<sup>\*11</sup> IP dust and water tests were performed on the controller and RMK-3 only.

<sup>\*12</sup> UX-241 antenna is required.

<sup>\*13</sup> D-SUB. Digital modulation input is not available even when using accessory cables.



## Analogue & Licence-Free Radio Feature Comparison

		ANALO	GUE HANDHEL	D RADIOS		ANALOGUE N	IOBILE RADIOS	LIC	ENCE-FREE RAD	IOS
	IC-F1000T IC-F2000T	IC-F1000S IC-F2000S	IC-F1000 IC-F2000	IC-F3002 IC-F4002	IC-F51 ATEX IC-F61 ATEX	IC-F5022 IC-F6022	IC-F5012 IC-F6012	IC-F29SDR	IC-F29DR2	IC-F29SR2 IC-F29SR
Frequency Range		136–174 MHz		136–174 MHz	136–174 MHz	136–1	74 MHz	DMD440: 40 als	DMD 440: 40 - h	IC-F29SR2 PMR446: 16 ch
		400–470 MHz		400–470 MHz	400–470 MHz	400–4	70 MHz		PMR446: 16 ch dPMR446: 32 ch dPMR446: 32 ch	
Channels	128	128	16	16	128	128	8			PMR446: 8 ch
Channel Spacing		12.5, 20, 25 kH	z	12.5, 20, 25 kHz	12.5, 20, 25 kHz	12.5, 20	0, 25 kHz	6.25, 12.5 kHz	6.25, 12.5 kHz	12.5 kHz
Dimensions*1 (W × H × D; Projections are not included)	52.2	2 × 111.8 × 24.5	mm	58 × 111 × 35.5 mm	56 × 97 × 36.4 mm	150 × 40 :	× 117.5 mm	52.2 × 111.8 × 29.4 mm	52.2 × 111.8 × 30.3 mm	52.2 × 111.8 × 24.5 mm
Weight*1 (approx.)		240 g		272 g	290 g	80	00 g	270 g	270 g	240 g
RF output power (High)	5 \	W (VHF) 4 W (UI	HF)	5 W (VHF/UHF)	1 W (VHF/UHF)	25	5 W	500 mW (ERP)	500 mW (ERP)	500 mW (ERP)
IP Rating		IP67		IP54	IP67	N	I/A	IP67	IP67	IP67
Operating Time*2 (Hours)		14		31	16.5	N	I/A	26	26	21
Display	Yes	Yes	No	No	Yes	Yes	LED lighting	Yes	No	No
Keypad	Full	Limited	No	No	Limited	Y	/es	Limited	No	No
AF Output Power (Internal SP)		1500 mW typ.		1500 mW typ.	500 mW typ.	4 W	/ typ.	1500 mW typ.	800 mW typ.	1500 mW typ.
ATEX		No		No	Yes	1	No	No	No	No
Voice Scrambler		Yes		No	Yes*5	Opt	Optional		No	Yes
CTCSS/DTCS Encoder/Decoder		Yes		Yes	Yes	Y	/es	Yes	Yes	Yes
2-Tone Encoder/Decoder		Yes		Yes	Yes	Υ	/es	No	No	No
5-Tone Encoder/Decoder		Yes		Yes	Yes	Y	/es	No	No	No
DTMF		Yes		Yes	Yes	Y	/es	No	No	No
BIIS 1200		Yes*3		Yes*3	Yes	Ye	es* <sup>6</sup>	No	No	No
Man Down		Yes		No	No	1	No	No	No	No
Lone Worker		Yes		Yes	No	Y	/es	Yes	No	No
Motion Detection Sensor		Yes		No	No	1	No	No	No	No
Channel Announcement		Yes		No	No	1	No	Yes	Yes	Yes
Status Message		No		No	Yes	1	No Yes		No	No
Emergency Call		Yes		Yes	Yes	Yes No		No	No	
Stun/Kill/Revive		Yes*4		Yes*4	Yes	Ye	es*4	No	No	No
Remote Monitor		Yes*4		Yes*4	Yes	Ye	9S*4	No	No	No

All stated specifications and features are subject to change without notice or obligation.

<sup>\*1</sup> With standard battery pack \*2 5:5:90 duty cycle, power save ON \*3 PTT ID and emergency call

<sup>\*\*</sup> RX only

\*\* Depending on the version

\*\* PTT ID and emergency can

\*\* Depending on the version

				B	ATTERY PACK	KS			
MODEL NAME	BP-277EX (Li-ion) For intrinsically safe radios 7.4 V/1800 mAh (min.) 1900 mAh (typ.)		<b>BP-303</b> (Li-ion) 7.2 V/3200 mAh (min.) 3350 mAh (typ.)	<b>BP-307</b> (Li-ion) 7.2 V/3050 mAh (min.) 3150 mAh (typ.)	<b>BP-272</b> Li-ion 7.4 V/1880 mAh (min.) 2000 mAh (typ.)	<b>BP-300</b> (Li-ion) 7.2 V/2200 mAh (min.) 2350 mAh (typ.)	<b>BP-294</b> (Li-ion) 7.2 V/3050 mAh (min.) 3150 mAh (typ.)	<b>BP-280</b> (Li-ion) 7.2 V/2280 mAh (min.) 2400 mAh (typ.)	<b>BP-279</b> (Li-ion) 7.2 V/1485 mAh(min.) 1570 mAh (typ.)
IP730D IP740D			~						
IP503H				V	V				
IC-SAT100						V			
IC-F3400DT/DS/D IC-F4400DT/DS/D			~						
IC-F52D IC-F62D							V		
IC-F1100DT/DS/D IC-F2100DT/DS/D								V	~
IC-F3202DEX IC-F4202DEX	V								
IC-F1000/T/S IC-F2000/T/S								V	<b>✓</b>
IC-F3002 IC-F4002									·
IC-F51 ATEX IC-F61 ATEX		V							
IP100H				V	V				
IC-F29SDR IC-F29DR2 IC-F29SR/SR2								~	~

	BATTER	Y PACKS		BATTER	Y CASES		DES	SKTOP CHARG	ERS
MODEL NAME	BP-278 (Li-ion) 7.2 V/1130 mAh (min.) 1190 mAh (typ.)	BP-299 (Li-ion) 7.2 V/3050 mAh (min.) 3150 mAh (typ.)	BP-305 LR6 (AA) ×5 cells	BP-291 LR6 (AA) ×5 cells	BP-263 LR6 (AA) ×6 cells	BP-273 LR6 (AA) ×3 cells	BC-212EX*1*2 Rapid charger for intrinsically safe radios	BC-226 Connectable type. Connects up to six BC-226 units.	
IP730D IP740D			V					✓(Use with BC-123S/BC-228)	V
IP503H									
IC-SAT100									
IC-F3400DT/DS/D IC-F4400DT/DS/D								✓(Use with BC-123S/BC-228)	~
IC-F52D IC-F62D				V				✓ (Use with BC-123S/BC-228)	~
IC-F1100DT/DS/D IC-F2100DT/DS/D	V								
IC-F3202DEX IC-F4202DEX							V		
IC-F1000/T/S IC-F2000/T/S	~								
IC-F3002 IC-F4002		V			V				
IC-F51 ATEX IC-F61 ATEX									
IP100H						V			
IC-F29SDR IC-F29DR2 IC-F29SR/SR2	~								

				DES	SKTOP CHARG	ERS			
MODEL NAME	BC-202IP3L Connectable type. Connects up to six BC-202IP3L units.	BC-202IP2*2 Rapid charger with smart charging function	BC-218*2 Rapid charger cradle with Bluetooth®	BC-241*2 Rapid charger	BC-219N*2 Rapid charger	BC-225*2 Intelligent charger	BC-213*2 Rapid charger	BC-240*2 Rapid charger	BC-119N*2 Rapid charger
IP730D IP740D									
IP503H	✓(Use with BC-123S/BC-228)	V	~						
IC-SAT100				V					
IC-F3400DT/DS/D IC-F4400DT/DS/D									
IC-F52D IC-F62D					V	V			
IC-F1100DT/DS/D IC-F2100DT/DS/D							~		
IC-F3202DEX IC-F4202DEX									
IC-F1000/T/S IC-F2000/T/S							~		
IC-F3002 IC-F4002								~	
IC-F51 ATEX IC-F61 ATEX									✔(Use with AD-100/BC-145S)
IP100H	✓ (Use with BC-123S/BC-228)	V							
IC-F29SDR IC-F29DR2 IC-F29SR/SR2							~		

 $<sup>^{\</sup>star 1}$  The battery charger, BC-212EX **must not be used** in an explosive atmosphere.  $^{\star 2}$  AC adapter may be supplied depending on version.

The IC-F3202DEX/F4202DEX and IC-F51/F61 ATEX intrinsically models should only be used with the specified intrinsically safe approved accessories.

	DESKTOP CHARGERS	M	ULTI-CHARGE	RS	CHARGER ADAPTER	12 V/1 A L-shape type  15 V/4 A Straight plug type for BC-226 BC-202 IP3L single unit  (Use with BC-227)  (Use with BC-228)  (Use with BC-229)  (Use with BC-229)  (Use with BC-226)  (Use with BC-226)			
MODEL NAME	BC-152N Regular charger	BC-214N*2*3 Rapid multi-charger	BC-211*2 Rapid multi-charger	BC-121N Rapid multi-charger	AD-100 For BP-227AXD	12 V/1 A	12 V/1 A Straight plug type for BC-226/	15 V/4 A For BC-226/BC-202IP3L	<b>BC-1575</b> 12 V/7.5 A
IP730D IP740D		(#63, AD-132N installed)				(Use with BC-227)	(Use with BC-226)	(Use with BC-226)	(Use with BC-214N)
IP503H			(AD-127 installed)			(Use with BC-202IP2)	✓(Use with BC-202IP3L)	(Use with BC-202IP3L)	(Use with BC-211)
IC-SAT100		<b>✓</b> (#31, AD-140 installed)							(Use with BC-214N)
IC-F3400DT/DS/D IC-F4400DT/DS/D		✓ (#63, AD-132N installed)				(Use with BC-227)	(Use with BC-226)	(Use with BC-226)	(Use with BC-214N)
IC-F52D IC-F62D		(#63, AD-132N installed)				(Use with BC-219N, BC-225 or BC-227)	(Use with BC-226)	(Use with BC-226)	(Use with BC-214N)
IC-F1100DT/DS/D IC-F2100DT/DS/D		✓ (#43, AD-130 installed)				(Use with BC-213)			(Use with BC-214N)
IC-F3202DEX IC-F4202DEX						(Use with BC-212EX)			
IC-F1000/T/S IC-F2000/T/S		<b>✓</b> (#43, AD-130 installed)				(Use with BC-213)			(Use with BC-214N)
IC-F3002 IC-F4002		<b>✓</b> (#28, AD-139 installed)							(Use with BC-214N)
IC-F51 ATEX IC-F61 ATEX	(Use with BC-147S)			(Use with AD-100/BC-157S)	(Use with BC-119N or BC-121N)				(Use with BC-121N)
IP100H			(AD-127 installed)			(Use with BC-202IP2)	(Use with BC-202IP3L)	(Use with BC-202IP3L)	(Use with BC-211)
IC-F29SDR IC-F29DR2 IC-F29SR/SR2		<b>√</b> (#43, AD-130 installed)				(Use with BC-213)			(Use with BC-214N)

		AC ADA	APTERS		CHARGER BRACKET	CIGARETTE LIC	HTER CABLES	DC POWE	R CABLES
MODEL NAME	<b>BC-207S</b> 12 V/4.2 A	<b>BC-242</b> 12 V/1 A	<b>BC-145S</b> *4 16 V/0.93 A	<b>BC-147S</b> *4 12 V/0.33 A	MB-130	CP-23L	CP-22 With DC-DC CONVERTER	OPC-515L	OPC-656
	M	PST	87			EP?	\$ \$ \$	A B	
IP730D IP740D						(Use with BC-227)		(Use with BC-227)	(Use with BC-214N)
IP503H	(Use with BC-218)					(Use with BC-218)	✓(Use with BC-218)		
IC-SAT100		(Use with BC-241)							(Use with BC-214N)
IC-F3400DT/DS/D IC-F4400DT/DS/D						(Use with BC-227)		(Use with BC-219N, BC-225 or BC-227)	(Use with BC-214N)
IC-F52D IC-F62D						✓(Use with BC-219N or BC-227)		(Use with BC-219N, BC-225 or BC-227)	(Use with BC-214N)
IC-F1100DT/DS/D IC-F2100DT/DS/D		(Use with BC-213)			(Use with BC-213)	(Use with BC-213)			(Use with BC-214N)
IC-F3202DEX IC-F4202DEX									
IC-F1000/T/S IC-F2000/T/S		(Use with BC-213)			(Use with BC-213)	(Use with BC-213)			(Use with BC-214N)
IC-F3002 IC-F4002		(Use with BC-240)				(Use with BC-240)		(Use with BC-240)	(Use with BC-214N)
IC-F51 ATEX IC-F61 ATEX			(Use with BC-119N)	(Use with BC-152N)					
IP100H									
IC-F29SDR IC-F29DR2 IC-F29SR/SR2		(Use with BC-213)			(Use with BC-213)	(Use with BC-213)			(Use with BC-214N)

	READER SOFTWARE	APPLICATION	SPEAKERPHONE UNIT		SPEAK	ER-MICROPH	HONES	
MODEL NAME	RS-BC225	IP500APP LTE radio mobile application*5	VE-SP1	HM-203EX For intrinsically safe radios	HM-245T With SUB PTT button Available later Water proof	HM-222H High power audio	HM-236 Water proof	HM-184/H Water proof
IP730D IP740D					V	V	~	V
IP503H		V	<b>✓</b>					
IC-SAT100						V		
IC-F3400DT/DS/D IC-F4400DT/DS/D						V		
IC-F52D IC-F62D	(Use with BC-225)					V		
IC-F1100DT/DS/D IC-F2100DT/DS/D								
IC-F3202DEX IC-F4202DEX				~				
IC-F1000/T/S IC-F2000/T/S								
IC-F3002 IC-F4002								
IC-F51 ATEX IC-F61 ATEX								
IP100H								
IC-F29SDR IC-F29DR2 IC-F29SR/SR2								

<sup>\*2</sup> AC adapter may be supplied depending on version.

\*3 Either AD-130, AD-132N, AD-139 or AD-140 is supplied with the BC-214N, depending on the version.

\*4 BC-123SA/BC-145SA/BC-147SA for US plug. SE for EURO plug. SV for Australia plug. BC-123SUK/BC-145SUK for UK plug.

\*5 For iOS™ version 12 or later. For Android™: Android™ version 8.0 or later

			SPEA	KER-MICROPH	HONES			EARPHONE-M	IICROPHONES
MODEL NAME	HM-168LWP	HM-158LA	HM-159LA	HM-138	HM-183LS	HM-186LS	HM-215	HM-153LA	HM-166LA
	Water	9			Water proof	Water	<b>6</b> )		S.
IP730D IP740D									
IP503H					~	~	(Use with BC-218)		
IC-SAT100									
IC-F3400DT/DS/D IC-F4400DT/DS/D									
IC-F52D IC-F62D									
IC-F1100DT/DS/D IC-F2100DT/DS/D	V	V	~					~	~
IC-F3202DEX IC-F4202DEX									
IC-F1000/T/S IC-F2000/T/S	V	~	V					~	~
IC-F3002 IC-F4002		V	V						
IC-F51 ATEX IC-F61 ATEX				~					
IP100H					~	~			
IC-F29SDR IC-F29DR2 IC-F29SR/SR2	V	~	V					~	~

	1								
	EARPHONE-M	IICROPHONES	TIE-CLIP MIC	CROPHONES			HEADSETS		
MODEL NAME	HM-153LS	HM-166LS	HM-238MC With SUB PTT button	HM-163MC	VS-3 Bluetooth® headset	HS-94 Earhook type with boom microphone	HS-95 Neck-arm type	HS-97 Throat microphone type	HS-102 Earphone type
	~			10	18.	Boommicophone		(o)	
IP730D IP740D			V	V	V	✓ *7 (Use with VS-5MC)	✓ *7 (Use with VS-5MC)	✓*7 (Use with VS-5MC)	
IP503H	~	~			<b>✓</b>	*7 (Use with OPC-2006LS or OPC-2328)	*7 (Use with OPC-2006LS or OPC-2328)	*7 (Use with OPC-2006LS or OPC-2328)	(Use with OPC-2359)
IC-SAT100				~	~	(Use with VS-5MC)	(Use with VS-5MC)	(Use with VS-5MC)	
IC-F3400DT/DS/D IC-F4400DT/DS/D						(Use with VS-4MC)	(Use with VS-4MC)	(Use with VS-4MC)	
IC-F52D IC-F62D				~	~	(Use with VS-5MC)	(Use with VS-5MC)	(Use with VS-5MC)	
IC-F1100DT/DS/D IC-F2100DT/DS/D						(Use with VS-4LA or OPC-2004LA)	(Use with VS-4LA or OPC-2004LA)	(Use with VS-4LA or OPC-2004LA)	
IC-F3202DEX IC-F4202DEX									
IC-F1000/T/S IC-F2000/T/S						(Use with VS-4LA or OPC-2004LA)	(Use with VS-4LA or OPC-2004LA)	(Use with VS-4LA or OPC-2004LA)	
IC-F3002 IC-F4002						(Use with OPC-2004LA)	(Use with OPC-2004LA)	(Use with OPC-2004LA)	
IC-F51 ATEX IC-F61 ATEX									
IP100H	<b>√</b> *6	<b>√</b> •6				*7 (Use with OPC-2006LS or OPC-2328)	*7 (Use with OPC-2006LS or OPC-2328)	*7 (Use with OPC-2006LS or OPC-2328)	✓*6 (Use with OPC-2359)
IC-F29SDR IC-F29DR2 IC-F29SR/SR2						(Use with VS-4LA or OPC-2004LA)	(Use with VS-4LA or OPC-2004LA)		

			İ	,	=		,	,	
	HEAD	SETS			EARPI	HONES			PTT SWITCH CABLES
MODEL NAME	HS-94LWP Earhook type with waterproof connector	HS-95LWP Neck-arm type with waterproof connector	EH-15B	SP-26 Tube earphone	SP-27 Tube earphone	SP-28	SP-29	SP-40	VS-5MC For manual PTT/ VOX operation
IP730D IP740D			(Use with HM-238MC or HM-163MC)	✓ (Use with HM-238MC or HM-163MC)	(Use with HM-245T, HM-222 or AD-135)	✓ (Use with HM-238MC or HM-163MC)	(Use with HM-245T, HM-222 or AD-135)	(Use with HM-245T, HM-222 or AD-135)	(Use with HS-94, HS-95 or HS-97)
IP503H									
IC-SAT100			(Use with HM-163MC)	(Use with HM-163MC)	(Use with HM-222 or AD-135)	(Use with HM-163MC)	(Use with HM-222 or AD-135)	(Use with HM-222 or AD-135)	(Use with HS-94, HS-95 or HS-97)
IC-F3400DT/DS/D IC-F4400DT/DS/D									
IC-F52D IC-F62D			(Use with HM-163MC)	(Use with HM-163MC)	(Use with HM-222 or AD-135)	(Use with HM-163MC)	(Use with HM-222 or AD-135)	(Use with HM-222 or AD-135)	(Use with HS-94, HS-95 or HS-97)
IC-F1100DT/DS/D IC-F2100DT/DS/D	~	V							
IC-F3202DEX IC-F4202DEX									
IC-F1000/T/S IC-F2000/T/S	~	V							
IC-F3002 IC-F4002									
IC-F51 ATEX IC-F61 ATEX									
IP100H									
IC-F29SDR IC-F29DR2 IC-F29SR/SR2	~	~							

 $<sup>^{*6}</sup>$  Full-duplex operation can be possible with either HS-102 with OPC-2359, HM-153LS or HM-166LS.  $^{*7}$  HS-94, HS-95 and HS-97 headsets are simplex operation only.

		PTT SWITC	CH CABLES		PLUG ADAP	TER CABLES	ACC AD	APTERS	BELT CLIPS
MODEL NAME	VS-4MC For manual PTT operation	VS-4LA For manual PTT operation	OPC-2328	OPC-2359	OPC-2004LA VOX operation	OPC-2006LS For VOX operation	AD-118 Allows you to use 6-pin Hirose plug accessories	AD-135 3.5 mm jack earphone adapter	MB-94EX For intrinsically safe radios
IP730D IP740D								~	
IP503H			(Use with HS-94, HS-95 or HS-97)	(Use with HS-102)		(Use with HS-94, HS-95 or HS-97)			
IC-SAT100							V	V	
IC-F3400DT/DS/D IC-F4400DT/DS/D	(Use with HS-94, HS-95 or HS-97)						V		
IC-F52D IC-F62D							V	V	
IC-F1100DT/DS/D IC-F2100DT/DS/D		(Use with HS-94, HS-95 or HS-97)			(Use with HS-94, HS-95 or HS-97)				
IC-F3202DEX IC-F4202DEX									V
IC-F1000/T/S IC-F2000/T/S		(Use with HS-94, HS-95 or HS-97)			(Use with HS-94, HS-95 or HS-97)				
IC-F3002 IC-F4002					(Use with HS-94, HS-95 or HS-97)				
IC-F51 ATEX IC-F61 ATEX									
IP100H			(Use with HS-94, HS-95 or HS-97)	(Use with HS-102)		(Use with HS-94, HS-95 or HS-97)			
IC-F29SDR IC-F29DR2 IC-F29SR/SR2		(Use with HS-94, HS-95 or HS-97)			(Use with HS-94, HS-95 or HS-97)				

	1						1		
	BELT	CLIPS		BELT HANGER	S	MOUNT BASE	BRACKET ADAPTER	CARRYIN	IG CASES
MODEL NAME	MB-136 MB-86 Swivel type	MB-135 MB-133 MB-127 MB-124 MB-98 MBB-3 MBB-5 Alligator type	MB-96N	MB-96F	MB-96FL	MBF-1 For use with BC-218	MBA-7 For use with BC-218	LC-195*8	LC-183*8 For use with BP-271
IP730D IP740D	<b>✓</b> (Use MB-136)	<b>✓</b> (Use MB-133)	V	V	V			V	
IP503H		(Use MB-135)				(Use with MBA-7)	(Use with MBF-1)		V
IC-SAT100		(Use MBB-5)							
IC-F3400DT/DS/D IC-F4400DT/DS/D	<b>✓</b> (Use MB-136)	(Use MB-133)	~	V	~				
IC-F52D IC-F62D	(Use MB-136)	(Use MBB-3)	~	V	V				
IC-F1100DT/DS/D IC-F2100DT/DS/D		(Use MB-133)							
IC-F3202DEX IC-F4202DEX									
IC-F1000/T/S IC-F2000/T/S		(Use MB-133)							
IC-F3002 IC-F4002		<b>✓</b> (Use MB-124)							
IC-F51 ATEX IC-F61 ATEX	<b>✓</b> (Use MB-86)	<b>✓</b> (Use MB-98)		~					
IP100H		✓ (Use MB-127)							
IC-F29SDR IC-F29DR2 IC-F29SR/SR2		<b>✓</b> (Use MB-133)							

			CARRYIN	IG CASES			STRAP	ANTE	NNAS
MODEL NAME	LC-185*8 For use with BP-272	LC-184 For IC-F3400DT/DS, F4400DT/DS	LC-186 For IC-F3400D, F4400D	LC-187*8 For use with BP-290	LC-188 For use with BP-290	LC-190*8 For use with BP-294	MB-57L Long shoulder strap	FA-S81V 136-150 MHz FA-S82V 148-162 MHz FA-S83V 160-174 MHz FA-S81U 380-430 MHz FA-S82U 430-480 MHz	FA-SC25V 136-150 MHz FA-SC55V 150-174 MHz FA-SC25U 400-430 MHz FA-SC57U 430-470 MHz
IP730D IP740D							(Use with LC-195)	~	V
IP503H	~						(Use with LC-183 or LC-185)		
IC-SAT100									
IC-F3400DT/DS/D IC-F4400DT/DS/D		~	~					~	
IC-F52D IC-F62D				~	V	V			
IC-F1100DT/DS/D IC-F2100DT/DS/D									~
IC-F3202DEX IC-F4202DEX									~
IC-F1000/T/S IC-F2000/T/S									V
IC-F3002 IC-F4002									V
IC-F51 ATEX IC-F61 ATEX									
IP100H									
IC-F29SDR IC-F29DR2 IC-F29SR/SR2									

 $<sup>^{\</sup>ast 8}$  Charging is possible while the case is attached.

: Applicable :	: Not applicable
----------------	------------------

		ANTENNAS		CUT AN	ITENNAS	HIGH GAIN ANTENNAS	ST	UBBY ANTENI	NAS
MODEL NAME	FA-SC25V 136-150 MHz FA-SC28V 148-162 MHz FA-SC29V 160-174 MHz FA-SC25U 400-430 MHz FA-SC57U 430-470 MHz	FA-S24V 136-150 MHz FA-S59V 150-174 MHz FA-S27U 400-470 MHz	FA-S102U Satellite + GPS antenna	FA-S67VC 136-174 MHz FA-S76UC 380-520 MHz	FA-SC61VC 136-174 MHz FA-SC61UC 380-520 MHz	FA-SC62V 150-160 MHz FA-SC63V 155-165 MHz	FA-S81VS 136-150 MHz FA-S82VS 148-162MHz FA-S83VS 160-174 MHz FA-S81US 400-450 MHz FA-S82US 450-490 MHz	FA-SC26VS 136-144 MHz FA-SC27VS 142-150 MHz FA-SC56VS 150-162 MHz FA-SC57VS 160-174 MHz FA-SC26US 400-450 MHz FA-SC73US 450-490 MHz	FA-S62VS 150-162 MHz FA-S63VS 160-174 MHz FA-S57US 450-490 MHz
IP730D IP740D	V				~	~		V	
IP503H									
IC-SAT100			V						
IC-F3400DT/DS/D IC-F4400DT/DS/D				V			~		
IC-F52D IC-F62D	~				V	~		V	
IC-F1100DT/DS/D IC-F2100DT/DS/D	~				~	~		~	
IC-F3202DEX IC-F4202DEX									
IC-F1000/T/S IC-F2000/T/S	~				V	V		V	
IC-F3002 IC-F4002					V			<b>✓</b> *9	
IC-F51 ATEX IC-F61 ATEX		~							~
IP100H									
IC-F29SDR IC-F29DR2 IC-F29SR/SR2									

 $<sup>^{\</sup>ast 9}$  FA-SC56VS, FA-SC57VS and FA-SC73US only.

	ONE-TOUCH CONNECTOR	EVTERNAL	ANTENNAS	COAVIAL	CABLES	DOCKING STATION	ODTION BOARD	ZONE COPY CABLES	SHORT MESSAGE APP
	ONE-TOUCH CONNECTOR	EXICKINAL	ANTENNAS	COAXIAL	CADLES	DOCKING STATION	OPTION BOARD	ZUNE CUPT CADLES	SHUKT WESSAGE APP
MODEL NAME	FA-S103U	AH-40 Magnetic mount antenna with 1.5 m cable	AH-38 Passive antenna	<b>OPC-2113</b> 5D-HFA, 10 m	<b>OPC-2422</b> 5D-HFA, 5 m	BC-247*10 Charging cradle	UT-134 AES/DES encryption unit	PC-1870 Handheld to handheld OPC-2362 Handheld to mobile	RS-SAT100*11 for Android™ for iOS™
IP730D IP740D									
IP503H							· ·		
IC-SAT100	V	V	V	(Use with AH-38)	(Use with AH-40)	V			V
IC-F3400DT/DS/D IC-F4400DT/DS/D							<b>&gt;</b>	✓ (OPC-1870/OPC-2362)	
IC-F52D IC-F62D								(OPC-1870)	
IC-F1100DT/DS/D IC-F2100DT/DS/D									
IC-F3202DEX IC-F4202DEX									
IC-F1000/T/S IC-F2000/T/S									
IC-F3002 IC-F4002									
IC-F51 ATEX IC-F61 ATEX									
IP100H									
IC-F29SDR IC-F29DR2 IC-F29SR/SR2									

 $<sup>^{*10}</sup>$  Comes with DC power cable, AC adapter and adapter cable (DC to AC).  $^{*11}$  RS-SAT100 for iOSTM device is under development, it will be available at a later time.

# **Optional Accessories for Mobile Radios and Repeaters**

				HAN	D MICROPHO	NES			
MODEL NAME	HM-221	HM-221T with DTMF keypad	HM-220 Heavy-duty type	HM-220T Heavy duty type with DTMF keypad	HM-211 Noise Canceling Mic	HM-152	HM-152T with DTMF keypad	HM-148G Heavy-duty type	HM-148T Heavy duty type with DTMF keypad
IP501M									
IC-SAT100M									
IC-F5400D, IC-F6400D	V	<b>V</b>	<b>V</b>	<b>V</b>					
IC-F5400DS, IC-F6400DS	~	~	~	<b>V</b>					
IC-F5062D, IC-F6062D					V	~	V	V	V
IC-F5122D, IC-F6122D					~	~	~	~	~
IC-FR5300, IC-FR6300						~			
IC-F5022, IC-F6022						~	~	~	~
IC-F5012, IC-F6012						~	V	~	~

	SPEAKER-MICROPHONE	HEADSET	DESKTOP MI	CROPHONES	EXTERNAL	SPEAKERS	SI	EPARATION KI	TS
MODEL NAME	HM-241	VS-3 Bluetooth® headset	SM-29	SM-26 SM-28	SP-30	SP-35 2 m cable	RMK-5	RMK-7 Dual head	RMK-3
		18.				SP-35L 6 m cable			
IP501M	~	~		<b>✓</b> (Use SM-28)	V	~			
IC-SAT100M		<b>'</b>			<b>V</b>	~			
IC-F5400D, IC-F6400D			<b>V</b>		V	V	(Separation cable is required)	(Separation cable is required)	
IC-F5400DS, IC-F6400DS			~		~	~			
IC-F5062D, IC-F6062D				✔(Use SM-26)	V	~			(OPC-609 is required)
IC-F5122D, IC-F6122D				✔(Use SM-26)	~	~			
IC-FR5300, IC-FR6300				✔(Use SM-26)		~			
IC-F5022, IC-F6022				✔(Use SM-26)		~			
IC-F5012, IC-F6012				✔(Use SM-26)	V	~			

	СОММА	NDMIC™	SEP	ARATION CAB	LES	MICROPHO	NE CABLES	ACC C	ABLES
MODEL NAME	HM-218 Secondary controller for use with RMK-5	HM-230HB		OPC-2373 (1.9 m) OPC-2374 (8 m) For use with HM-218, COMMANDMIC	OPC-609 (1.9 m) for use with RMK-3	<b>OPC-2355</b> 2.5 m	<b>OPC-2429</b> 2 m	OPC-1939 (15-pin) OPC-2078 (25-pin) (Photo shows OPC-1939)	OPC-2407 D-SUB 25-pin type
IP501M		<b>V</b>				(Use with HM-230HB or HM-241)			V
IC-SAT100M							V		
IC-F5400D, IC-F6400D	✓ (Separation cable is required)		V	V					
IC-F5400DS, IC-F6400DS									
IC-F5062D, IC-F6062D					V				
IC-F5122D, IC-F6122D								<b>✓</b> *10	
IC-FR5300, IC-FR6300									
IC-F5022, IC-F6022								~	
IC-F5012, IC-F6012								~	

 $<sup>^{\</sup>star 10}$  Digital modulation input is not available even when using accessory cables.

./	: Applicable	: Not applicable
· ·	: Applicable	i : Not applicable

# Optional Accessories for Mobile Radios and Repeaters

	ZONE COPY CABLE	<b>GPS ANTENNA</b>	OPTION BOARD	CHANNEL MODULES	NETWORK CONTROLLER	ID	AS <sup>™</sup> SOFTWA	RE	AC ADAPTER
MODEL NAME	OPC-2362 Mobile to handheld	UX-241 5 m cable length	UT-134 AES/DES encryption unit	UR-FR5300 136–174 MHz, 25 W UR-FR6300 400–470 MHz, 25 W	UC-FR5300*11	CF-FR5000MC Multi-site conventional	<b>CF-FR5000MT</b> Type-D Multi-site trunking software	CF-FR5300SC Simulcast Multi-site conventional software	BC-157S 12 V/7.5 A
	11			111					10,
IP501M									
IC-SAT100M									~
IC-F5400D, IC-F6400D	<b>V</b>	<b>V</b>	<b>V</b>						
IC-F5400DS, IC-F6400DS	~	~	<b>✓</b>						
IC-F5062D, IC-F6062D									
IC-F5122D, IC-F6122D									
IC-FR5300, IC-FR6300		V		~	V	(Use with UC-FR5300)	(Use with UC-FR5300)	(Use with UC-FR5300)	
IC-F5022, IC-F6022									
IC-F5012, IC-F6012									

\*<sup>11</sup> The following versions are available.
Version #11: CF card not included. Type-D single-site trunking.
Version #12: CF-FR5000MC included.
Version #13: CF-FR5000MT included.
Version #14: CF-FR5300SC included.

	EXTERNAL ANTENNA	COAXIAL CABLE	SHORT MESSAGE APP
MODEL NAME	AH-40 Magnetic mount antenna with 1.5 m cable	<b>OPC-2422</b> 5D-HFA, 5 m	RS-SAT100*12 for Android™ for iOS™
IP501M			
IC-SAT100M	<b>V</b>	(Use with AH-40)	<b>✓</b>
IC-F5400D, IC-F6400D			
IC-F5400DS, IC-F6400DS			
IC-F5062D, IC-F6062D			
IC-F5122D, IC-F6122D			
IC-FR5300, IC-FR6300			
IC-F5022, IC-F6022			
IC-F5012, IC-F6012			

<sup>\*12</sup> RS-SAT100 for iOS™ device is under development, it will be available at a later time.

# Activation Keys for IDAS<sup>™</sup> Radios

	ACTIVATION KEYS									
MODEL NAME	ISL-UGMTR NXDN™ Type-D trunking ugade key (for NXDN™ protocol)	ISL-UGMD3 dPMR™ Mode 3 trunking upgrade key (for dPMR™ protocol)	ISL-AKAES AES encryption activation key	ISL-CHEX Channel expan- sion key increases channel number up to 4000	ISL-AKSTM Dealer set mode activation key					
IC-F3400DT/DS/D IC-F4400DT/DS/D	<b>V</b>	<b>V</b>	(Use with UT-134)	V	<b>&gt;</b>					
IC-F52D IC-F62D	~	~								
IC-F5400D/DS IC-F6400D/DS	<b>'</b>	V	(Use with UT-134)	~	<b>V</b>					

## **Optional Accessories for RoIP Gateway and IP Products**

	AC AD	APTERS	AUDIO/DATA CONNECTION CABLES						SPEAKER-MICROPHONE
MODEL NAME	BC-2075 12 V /4.2 A	BC-147\$*12 12 V/0.33 A	OPC-2273 For VHF marine transceiver 5 m	OPC-2275 For mobile transceiver 5 m	OPC-2276 For HM-152 or SM-26 5 m	OPC-2389 For RS-232 serial connection 5 m	OPC-2390 For IC-FR5300 series 5 m	OPC-2412 For IC-SAT100 5 m	HM-241
VE-PG4	7		V	V	V	V	V	V	~
AP-95M	~								
IP100FS		(Use with CT-23)							
RC-FS10		(Use with CT-23)							

	HAND MICROPHONES			DESKTOP MICROPHONE	MICROPHONE ADAPTER	ACCESS POINT MANAGER	DIGITAL VOICE CONVERTER
MODEL NAME	HM-152	HM-152T	HM-216	SM-26	CT-23	RS-AP3	CT-24
	9	DTMF keypad type	Short cable				
VE-PG4	<b>✓</b> *13	<b>✓</b> *13	<b>✓</b> *13	<b>✓</b> *13			V
AP-95M						V	
IP100FS	(Use with CT-23 and BC-147S)			(Use with CT-23 and BC-147S)	V		
RC-FS10	(Use with CT-23 and BC-147S)			✓ (Use with CT-23 and BC-147S)	V		

BC-147SA for US plug. SE for EURO plug. SV for Australia plug.

Some accessories may not be available in some countries. Please ask your dealer for details.

Read all instructions enclosed with the transceiver carefully and completely before using the transceiver.

Icom, Icom Inc. and Icom Iogo are registered trademarks of Icom Incorporated (Japan) in Japan, the United States, the United Kingdom, Germany, France, Spain, Russia, Australia, New Zealand and/or other countries. IDAS, the IDAS logo, AQUAQUAKE and COMMANDMIC are registered trademarks of trademarks of Icom Incorporated. NXDN is a trademark of Icom Incorporated and JVC KENWOOD Corporation. dPMR and the dPMR logo are trademarks of the dPMR MoU Association. AMBE+2 is a trademark and property of Digital Voice Systems Inc. Windows is either a registered trademark of Microsoft Corporation in the United States and/or other countries. The Bluetooth® word mark and logos are registered trademarks owned by Bluetooth SIG, Inc. and any use of such marks by Icom Inc. is under licence. Iridium, and the Iridium connected logo are trademarks and registered trademarks of Iridium Satellite LLC. All other trademarks are the properties of their respective holders.

Les spécifications et informations données dans ce document peuvent être modifiées sans préavis. La configuration du poste peut varier suivant les versions.

#### Icom France s.a.s.

Zac de la Plaine - 1, Rue Brindejonc des Moulinais BP 45804 - 31505 TOULOUSE CEDEX 5

Tél: +33 (0)5 61 36 03 03

**WEB ICOM**: http://www.icomfrance.com **E-mail**: icom@icomfrance.com



founding member of





<sup>\*13</sup> The HM-152, HM-152T, HM-216 and SM-26 have no speaker function. An external speaker is required to be connected to the VE-PG4 to hear received audio with these accessories.

<sup>\*14</sup> The HM-216 has a total of 490 mm cable length including a 300 mm curl cord, while the HM-152 has a total of 900 mm cable length.